# **Humboldt County COVID-19 Dashboard**

### **Overall Alert Level**

3

Follow local and state health orders and guidance.

Level 1	New Normal - Cases are somewhat sporadic, and contact tracing can be used to control the virus. Take everyday enhanced precautions.	
Level 2	Moderate Risk - Moderate number of cases with majority of cases from a known source. Increase efforts to limit personal exposure.	
Level 3	Level 3 High Risk - Many cases with conditions for community spread, with many undetected cases likely. Limit everyday activities to increase safety.	
Level 4	Very High Risk - Widespread outbreak that is growing with many undetected cases. Take strong measures to limit all contact.	

The Overall Alert Level is based on the highest level of the following categories:

3	1	3
Spread of COVID-	Health Care	Effectiveness of
19 Illness	System Capacity	Disease Control

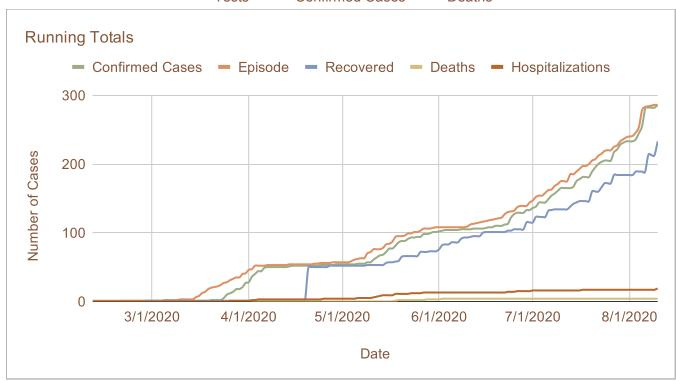
# **Cumulative Totals**

17,306	286	19	233	4
Tests	Confirmed Cases	Hospitalizations	Recovered	Deaths

Daily Data - Last Updated: 8/10/2020

**Daily Totals** 





#### **Public Health Laboratory Info**

Supply capacity 2,150

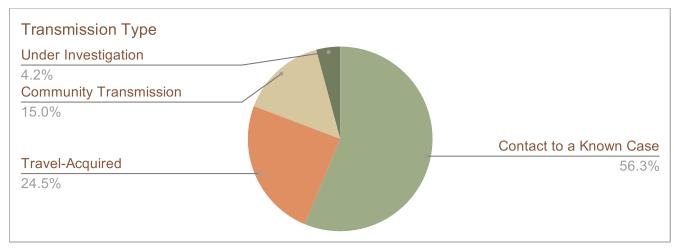
Testing capacity 75

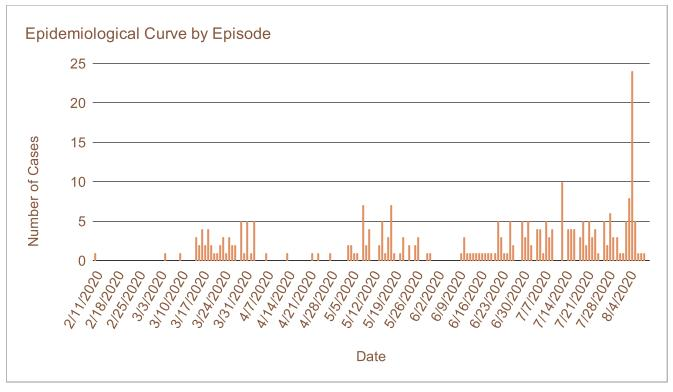
Turnaround time 24-72 Hrs

3.30%

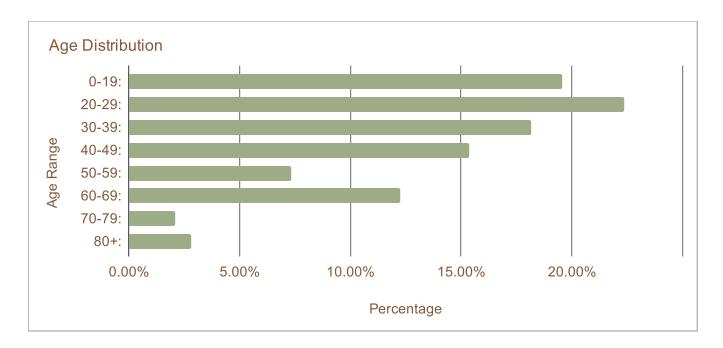
**Positivity Rate** 

(Over Past Week)





# Weekly Data - Last Updated: 8/10/2020



Cumulative Positive Test Rate since 2/11/2020

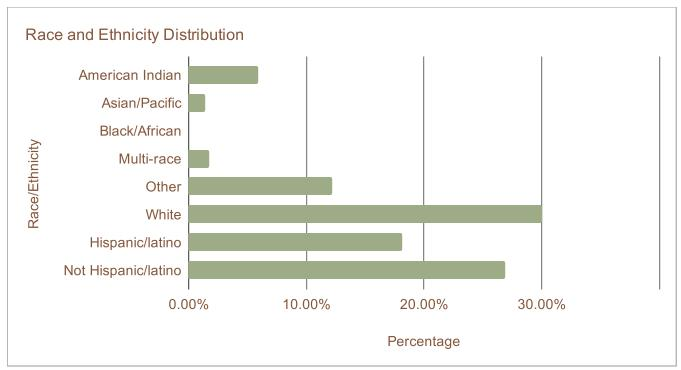
1.65% 1.72%

Current Infection (Diagnostic) Previous Infection (Antibody)

# Geographic Distribution



Case-doubling time	39 days
% increase in cases from previous week	20.00%



Estimated Percent of Population Tested for Current Infection

Region	%
Humboldt County	12.78%
California	22.10%
United States	18.76%

Estimated Rate of Confirmed Cases (per 100,000)

(1		
Region	Testing Rate	
Humboldt County	213	
California	1,388	
United States	1,535	

